COMPREHENSIVE INPATIENT REHABILITATION ANNUAL OUTCOME REPORT



13.3

NATION

SERVICE DATES: October 1, 2021 through September 30, 2022

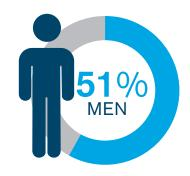
STRIVING FOR EXCELLENCE

McLaren Bay Region's (MBR) inpatient rehabilitation unit is designed to address the unique needs of patients who are recovering from an injury, illness or surgery. Patients look to us for help in meeting their rehabilitation goals and returning home. Our specially trained rehabilitation staff provides an interdisciplinary team approach.

PERSONS SERVED

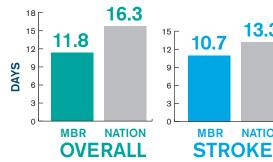
NUMBER AVERAGE AGE SFRVFD





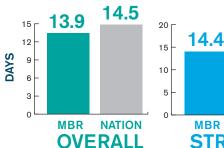
ONSET DAYS (lower is better)

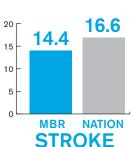
The number of days from the time of diagnosis to entering rehabilitation The sooner rehabilitation begins, the better the outcome.



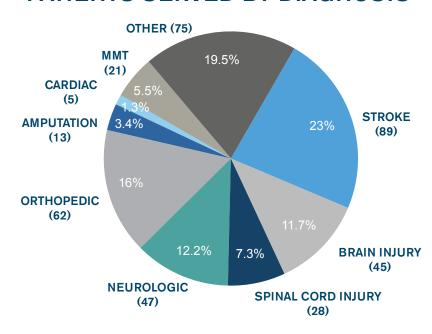
LENGTH OF STAY (lower is better)

The average number of days in rehabilitation.





PATIENTS SERVED BY DIAGNOSIS



DISCHARGE TO HOME OR COMMUNITY

Percentage of patients discharged directly home or to the community.

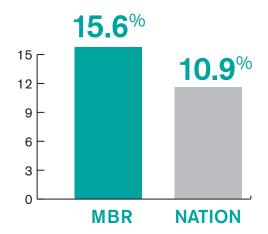


COMPREHENSIVE INPATIENT REHABILITATION ANNUAL OUTCOME REPORT

SERVICE DATES: October 1, 2021 through September 30, 2022

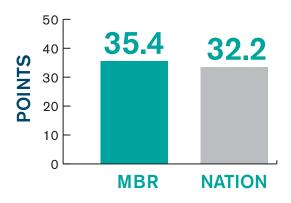
RETURN TO ACUTE CARE

Percentage of patients that have either a planned or unplanned medical event requiring return to the acute care hospital.



FUNCTIONAL IMPROVEMENT SCORE AT DISCHARGE

Higher number of points reflects a greater level of independence.




AVERAGE HOURS OF THERAPY PER DAY

McLaren Bay Region patients averaged 3.4 hours of therapy five out of seven days, exceeding Medicare-mandated minimums for inpatient programs.

3.5 HOURS 5 DAYS A WEEK

PATIENT SATISFACTION

For likely to recommend. Source: Patient Satisfaction



McLaren Bay Region West Campus Inpatient Rehab 3250 East Midland Road Bay City, MI 48706 (989) 667-6725

